Backpressure Valve **MODEL 6800 SERIES**

The backpressure valve is a kind of relief valve that keeps the pressure at the front stage of a valve constant. It can easily and quickly control the pressure of a tank with a large buffer and remove the constant flow of a mixed gas, which cannot easily be done by general regulation valves with a subsequent stage controlling function. This new concept of pressure regulation has been attracting much attention.

Features

- Convenient panel-mount type
- Compact design
- High-speed regulation of primary-side pressure
- This greaseless clean valve permits gas control in a pure state.

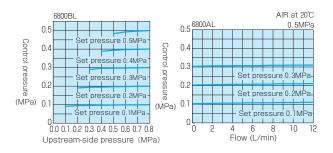
Applications

- Tank pressure control
- · Constant flow control of mixed gas

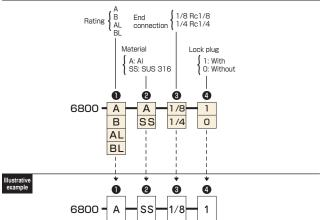
| Model | 6800A | 6800B | 6800AL | 6800BL | | | | |
|----------------------------------------------|-----------------------------------------------------------------|-------------|-------------|-------------|--|--|--|--|
| Pressure setting | 0.01-0.3MPa | 0.01-0.6MPa | 0.01-0.3MPa | 0.01-0.6MPa | | | | |
| Maximum exhaust flow | 1L/MIN | 0.8L/ MIN | 10L/MIN | 10L/MIN | | | | |
| Proof pressure | 0.8MPa | | | | | | | |
| Heat resistance | 5°C-60°C | | | | | | | |
| Connection end | Rc 1/4 (standard), Rc 1/8 | | | | | | | |
| Materials of parts in contact with fluids | (A) Al, brass, NBR, POM (SS) SUS316, FKM, fluorocarbon resin | | | | | | | |

(Note) The maximum flow may vary depending on operating conditions.

Flow Characteristics



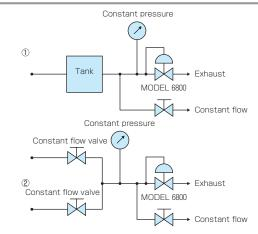
Ordering



Refer to "Ordering" and "Illustrative example" when placing an order or requesting a quotation. Fill in the blanks in the "Order/Quotation Request Card" at the end of the catalog, and send the card by fax.



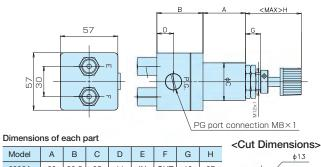
Example of use



① In this example, constant flow is discharged, while the tank inside pressure is kept con-

stant.(2) In this example, constant-flow mixed gas is discharged by the constant flow valve.

Dimensions



| Model | А | В | С | D | E | F | G | н | φ13 |
|--------|----|------|----|----|-----|-----|----|----|-----|
| 6800A | 28 | 30.5 | 25 | 11 | IN | OUT | 10 | 37 | |
| 6800B | 31 | 30.5 | 30 | 11 | IN | OUT | 13 | 40 | |
| 6800AL | 28 | 34.5 | 25 | 14 | OUT | IN | 10 | 37 | + |
| 6800BL | 31 | 34.5 | 30 | 14 | OUT | IN | 13 | 40 | |

Purchasing

• When a gauge port lock plug is provided, IN and OUT ports alone can be specified, and when there is no lock plug, the end connection for the IN, OUT, and gauge ports can be specified.